

XOU24WDZGS

24" UNDERCOUNTER STAINLESS STEEL DUAL-ZONE WINE REFRIGERATOR

24" UNDERCOUNTER DUAL-ZONE WINE REFRIGERATOR





XOU24WDZGS

- · Racks Fully Extend While Loaded
- Dual Zone
- Tri-Color LED Lighting
- Secure Lock For Each Door

24" UNDERCOUNTER DUAL-ZONE WINE REFRIGERATOR

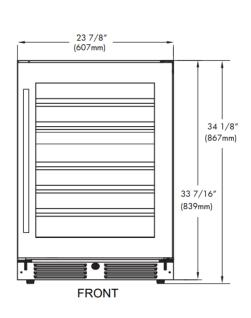
Keep 16 bottles ready to serve in the upper zone at 41° to 50° while you store 30 bottles in the lower zone at 50° to 64°. This elegant, efficient wine storage and serving center is the perfect choice for convenient entertaining. Both red and white wines are close at hand with this quiet, undercounter unit. The XO Dual Zone Wine Refrigerator gives you the best of both worlds.

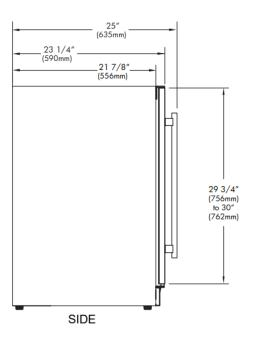
When it is all about the wine - it is all about XO.

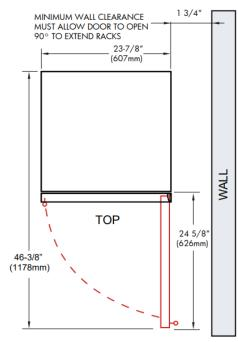
WORLD CLASS SERVICE | COMPREHENSIVE WARRANTIES

OUR LASTING COMMITMENT TO YOU

*Specify R for right hand hinge - or - L for left hand hinge







FEATURES

Full extension smooth glide racks hold: (16) 750ml bottles upper section at 41° to 50° F (30) 750ml bottles lower section at 50° to 64° F

- Zero clearance hinges for flush integration*
- Secure door lock
- Non- reversible door specify right or left hinge
- · Library quiet 39 dBA operation
- Elegant tri-color interior illumination
- · Intuitive digital touch controls
- 6-1/2' Power Cord with low profile 90 flat plug
- · Low E Glass blocks harmful UV light
- Alarm Functions
- Energy Saver and Sabbath Mode
- * Note: zero clearance hinges are visible just above and below the door panel

SPECIFICATIONS

ELECTRICAL 120V 60HZ 4.35 AMP*

DIMENSIONS H 34 1/8"

> W 23 7/8" D 23 1/4"

H 34 1/4" min **ROUGH IN**

> W 24" D 24"

REFRIGERANT R600A

149 lbs WEIGHT

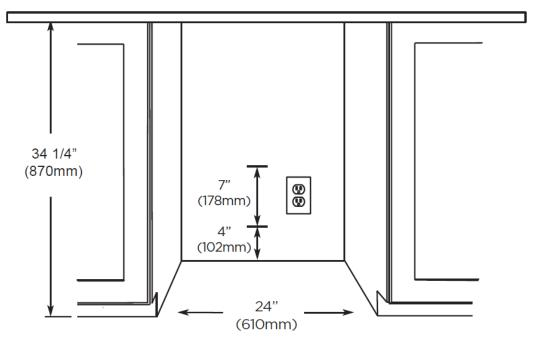


Two Different Style Handles Included





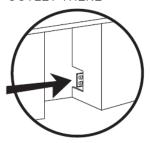
ROUGH IN DIMENSIONS

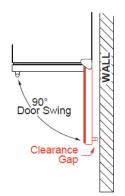


ALL XO UNDERCOUNTER UNITS ARRIVE PRE-WIRED WITH LOW PROFILE PLUGS FOR EASY INSTALLATION



NEED MORE SPACE -CUT INTO AN ADJOINING CABINET TO REACH AN OUTLET THERE





WHEN INSTALLING WITH THE HINGE SIDE NEXT TO A WALL -LEAVE 1-3/4" CLEARANCE GAP FOR CABINET HANDLES

DOOR MUST BE ABLE TO OPEN A MINIMUM OF 90°.

CONSULT THE MANUAL FOR INSTRUCTIONS ON CHANGING THE DOOR STOP SETTING.

