NSI6D*9900

Bespoke Slide-In Induction Range 6.3 cu. ft. with AI Home & Smart Oven Camera







Features

- 7" AI Home LCD Display
- Smart Oven Camera
- Ambient Edge Lighting[™]
- Anti-Scratch Matte Glass Cooktop
- Auto Open Door
- Air Sous Vide
- Air Fry, Tray Included
- Convection Vegetable
- Convection+
- Dual Noise Cancellation
- Self & Steam Clean
- Storage Drawer

Convenience

- Wi-Fi Connectivity
- Voice-Fnabled
- Convection Auto Conversion
- Self & Steam Clean
- Hidden Bake Element
- Child Safety Lock
- Delay Start
- Auto Oven Light
- Kitchen Timer
- Sabbath Mode

Specifications

Induction Cooktop

- Right Front: 11" 2,400W, Boost 4,300W
- Left Front: 7" 1,800W, Boost 2,300W (Sync)
- Right Rear: 6" 1,200W, Boost 2,000W
- Left Rear: 7" 1,800W, Boost 2,300W (Sync)

Oven

- Capacity: 6.3 cu. ft.
- Convection Element/Heater
- Convection Bake
- Convection Roast
- Convection Vegetable
- Bake
- Variable Broil: Low/High
- Air Fry
- Air Sous Vide
- Keep Warm
- Bread Proof
- Dehydrate

Downloadable Oven Modes

- Turkey
- Spare Rib
- Pizza & Naan
- Seafood
- Brownie

Available Colors

White Glass

Dimensions

Dimensions: 24¹³/₁₆" x 22⁷/₁₆" x 19³/₄"

Product Dimensions (WxHxD) Dimensions: 29¹⁵/₁₆" x 36" - 36³/₄" (Adj.) x 26⁷/₁₆" Weight: 183.0 lbs

Shipping Dimensions & Weight (WxHxD)

Dimensions: 33¹/₁₆" x 41¹/₈" x 30⁵/₁₆" Weight: 202.8 lbs

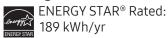
Warranty

One (1) Year Parts and Labor

UPC

Finish	Model #	UPC Code
Stainless Steel	NSI6DG9900SR	887276816227
White Glass	NSI6DB990012	887276816142

Rating







Stainless Steel NSI6DG9900SR

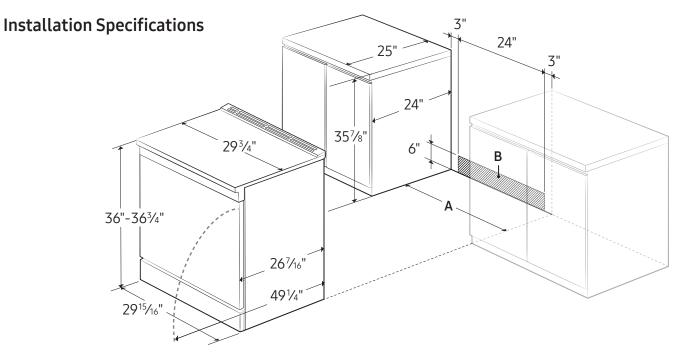
NSI6DB990012

Oven Interior Dimensions (WxHxD)

NSI6D*9900

SAMSUNG

Bespoke Slide-In Induction Range 6.3 cu. ft. with AI Home & Smart Oven Camera

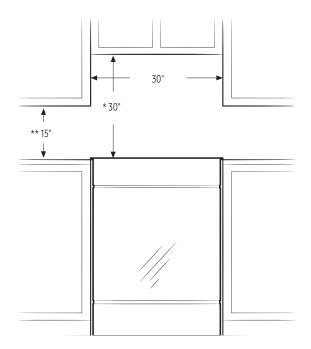


Electrical Requirements

240V/208V/60 Hz 40 Amps

A: Cabinet opening min 30" B: Acceptable electrical outlet area

IMPORTANT: If your cabinets are over $36^{3}/4^{"}$ high, you must install this range on a hard, heat resistant support that raises the surface of the range so that it is about even with the countertop.



- * 30" minimum clearance between the top of the cooking surface and the bottom of an unprotected wood or metal cabinet; or 24" minimum when the bottom of the wood or metal cabinet is protected by not less than ¼" of flame retardant millboard covered with not less than no.28 MSG sheet steel, 0.015" stainless steel, 0.024" aluminum, or 0.020" copper.
- **15" minimum between the countertop and the adjacent cabinet bottom.

IMPORTANT: Consult with Installation Manual for detailed instructions before installing. All ranges must be installed with the Anti-Tip device that is included.