SAMSUNG

Bespoke Smart Slide-In Induction Range 6.3 cu. ft. with Ambient Edge Lighting™ & Air Sous Vide







Available Colors







Features

- Ambient Edge Lighting[™]
- Anti-Scratch Matte Glass Cooktop
- Air Sous Vide
- Air Fry, Tray Included
- Convection Vegetable
- Convection+
- 2.25" LCD
- Dual Noise Cancellation
- Self & Steam Clean
- Storage Drawer

Convenience

- Wi-Fi Connectivity
- Voice-Enabled
- Convection Auto Conversion
- Self & Steam Clean
- Hidden Bake Element
- Child Safety Lock
- Delay Start
- Auto Oven Light
- Kitchen Timer
- Sabbath Mode

Specifications

Induction Cooktop

- Right Front: 11" 2,400W, Boost 4,300W
- Left Front: 7" 1,800W, Boost 2,300W (Sync)
- Right Rear: 6" 1,200W, Boost 2,000W
- Left Rear: 7" 1,800W, Boost 2,300W (Sync)

Oven

- Capacity: 6.3 cu. ft.
- Convection Element/Heater
- Convection Bake
- Convection Roast
- Convection Vegetable
- Bake
- Variable Broil: Low/High
- Air Fry
- Air Sous Vide
- Keep Warm
- Bread Proof
- Dehydrate

Downloadable Oven Modes

- Turkev
- Spare Rib
- Pizza & Naan
- Seafood
- Brownie

Dimensions

Oven Interior Dimensions (WxHxD)

Dimensions: $24^{13}/_{16}$ " x $22^{7}/_{16}$ " x $19^{3}/_{4}$ "

Product Dimensions (WxHxD)

Dimensions: $29^{15}/_{16}$ " x 36" $-36^3/_4$ " (Adj.) x $27^7/_8$ "

Weight: 175.5 lbs

Shipping Dimensions & Weight (WxHxD)

Dimensions: $33^{1}/_{16}$ " x $41^{1}/_{8}$ " x $30^{5}/_{16}$ "

Weight: 195.1 lbs

Warranty

One (1) Year Parts and Labor

UPC

Finish	Model #	UPC Code
Stainless Steel	NSI6DG9500SR	887276816203
Matte Black Steel	NSI6DG9500MT	887276816197
White Glass	NSI6DB950012	887276816128

Rating



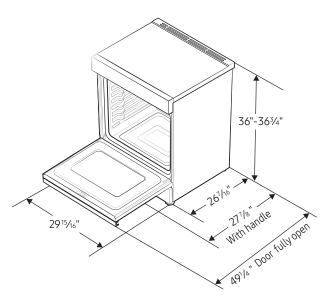
ENERGY STAR® Rated: 189 kWh/vr

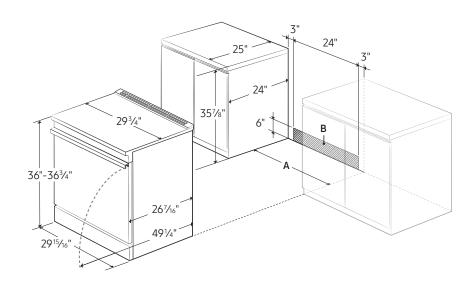


NSI6D*9500 SAMSUNG

Bespoke Smart Slide-In Induction Range 6.3 cu. ft. with Ambient Edge Lighting™ & Air Sous Vide

Installation Specifications





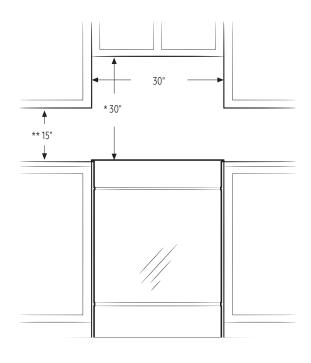
Electrical Requirements

240V/208V/60 Hz 40 Amps

A: Cabinet opening min 30"

B: Acceptable electrical outlet area

IMPORTANT: If your cabinets are over 36³/₄" high, you must install this range on a hard, heat resistant support that raises the surface of the range so that it is about even with the countertop.



- * 30" minimum clearance between the top of the cooking surface and the bottom of an unprotected wood or metal cabinet; or 24" minimum when the bottom of the wood or metal cabinet is protected by not less than 1/4" of flame retardant millboard covered with not less than no.28 MSG sheet steel, 0.015" stainless steel, 0.024" aluminum, or 0.020" copper.
- **15" minimum between the countertop and the adjacent cabinet bottom.

IMPORTANT: Consult with Installation Manual for detailed instructions before installing. All ranges must be installed with the Anti-Tip device that is included.

