MD24BS 24-INCH MICRODRAWER® MICROWAVE











FEATURES & BENEFITS

- Easy touch to automatic "open" and "close" enables handsfree operations
- Concealed drop-down panel effortlessly opens to a convenient 60° angle for easy readability and operation
- Connect to your MicroDrawer® for remote monitoring with ability to open drawer and access recipes via the Home Connect® app
- Spacious and easy to clean enameled cavity with 1.2 cu. ft. interior fits a 20 oz. cup or a 13 $^{\circ}$ x 9 $^{\circ}$ pan
- Achieve a perfectly flush installation in any standard depth cabinetry
- Sensor Cooking is designed to effortlessly manage humidity levels, automatically adjusting cooking time and intensity for optimal results every time
- 10 versatile Microwave Programs, including melt, warm, and soften to accomplish culinary tasks of all sizes with ease

GENERAL PROPERTIES	
Cavity Color	White
Microwave Power	950 W
CAPACITY	
Cavity Capacity	1.2 cu. ft.
TECHNICAL DETAILS	
Watts	1,500 W
Circuit Breaker	15 A
Volts	120 V
Frequency	60 Hz
Plug Type	120V-3 Prong
Power Cord Length	48"
DIMENSIONS & WEIGHT	
Overall Appliance Dimensions (HxWxD)	16 ⁵ /16" x 23 ⁷ /8" x 23 ³ /8"
Required Cutout Size (HxWxD) – Standard Install	15 9/16 " x 22 1/8 " x 23 1/2 "
Required Cutout Size (HxWxD) – Flush Install	16 5/8" x 24 3/16" x 23 1/2"
Net Weight	74 lbs.
WARRANTY	
Limited Warranty, Entire Appliance, Parts and Labor	2 Year

Page 1 of 3 6 / 24

MD24BS

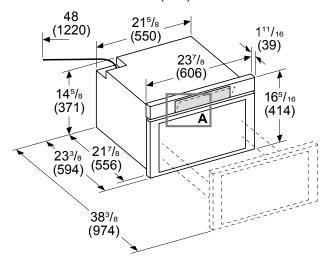
24-INCH MICRODRAWER® MICROWAVE

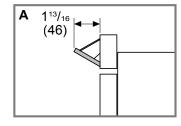




PRODUCT DIMENSIONS

Measurements in inches (mm)





Page 2 of 3 6 / 24

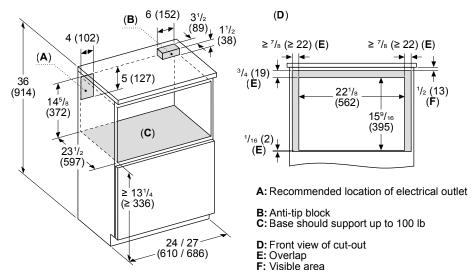
MD24BS

24-INCH MICRODRAWER® MICROWAVE





STANDARD INSTALLATION

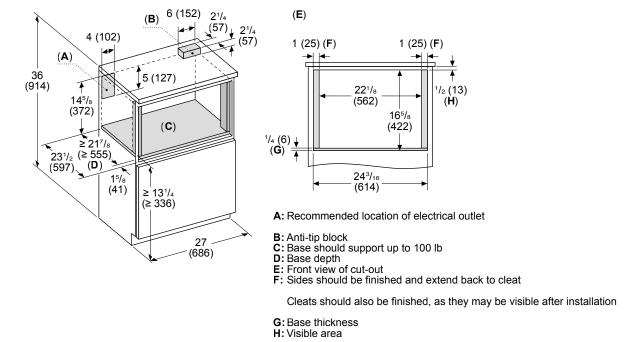


If under a counter, minimum clearance to counter top should be $^{7}/_{16}\text{"}$ (11 mm)

If under a counter, minimum clearance to counter top should be 7/16" (11 mm)

Measurements in inches (mm)

FLUSH INSTALLATION



These warranties give you specific legal rights and you may have other rights that vary from state to state. Limited warranty from date of delivery. For complete warranty details, refer to your Use & Care manual, or ask your dealer.

Specifications are for planning purposes only. Refer to installation instructions and consult your countertop supplier prior to making counter opening. Consult with a heating and ventilation engineer for your specific ventilation requirements. For the most detailed information, refer to installation instructions accompanying product or write to Thermador indicating the model number. Specifications are correct at time of printing. Thermador reserves the right to change product specifications or design without notice. Some models are certified for use in Canada. Thermador is not responsible for products that are transported from the U.S. for use in Canada.

1 800 735 4328 | USA THERMADOR.COM | CANADA THERMADOR.CA | @2024 BSH HOME APPLIANCES CORPORATION. ALL RIGHTS RESERVED.

Page 3 of 3 6 / 24

Measurements in inches (mm)