# **LG REFRIGERATION**

# LRBCC1204S

# Bottom Freezer Refrigerator

Sleek Pocket Handle Design

12 cu.ft. Capacity

Auto Ice Maker

Fingerprint Resistant Finish

Smart Inverter Compressor

Reversible Door

AVAILABLE COLORS



PrintProof™ Stainless Steel

| CAPACITY                      |                                   |
|-------------------------------|-----------------------------------|
| Refrigerator (cu.ft.)         | 8.20                              |
| Freezer (cu.ft.)              | 3.80                              |
| Total Capacity (cu.ft.)       | 12.00                             |
| ENERGY                        |                                   |
| Energy Consumption (kWh/Year) | 486                               |
| ENERGY STAR® Qualified        | Yes                               |
| WATER & ICE SYSTEM            |                                   |
| Daily Ice Production (lbs)    | 3.2 lbs.                          |
| Ice System                    | Factory Installed Ice Maker       |
| COOLING                       |                                   |
| Inverter Compressor           | Yes                               |
| Door Cooling+                 | Yes                               |
| Multi-Air Flow™ System        | Yes                               |
| Temperature Sensors           | 4                                 |
| CONVENIENCE                   |                                   |
| Display Type                  | Membrane / White LED              |
| Temperature Controls          | Electronic/Digital                |
| Door Alarm                    | Yes                               |
| Auto Closing Door Hinge       | Yes                               |
| Sabbath Mode                  | Yes                               |
| LoDecibel™ Quiet Operation    | Yes                               |
| Reversible Door               | Yes                               |
| REFRIGERATOR                  |                                   |
| No. of Shelves                | 2                                 |
| Shelf Construction            | Tempered Glass                    |
| Crisper Bins                  | 1                                 |
| Refrigerator Light            | Ceiling LED                       |
| REFRIGERATOR DOOR             |                                   |
| No. of Bins                   | 3                                 |
| Door Bin Construction         | 1 Piece (Clear)                   |
| FREEZER                       |                                   |
| Door Type                     | Swing Door                        |
| Drawers                       | 2                                 |
| Ice Bin / In-Door Ice         | Icemaker & Ice bin in the freezer |
| Freezer Handle                | Pocket Handle                     |



| SMART FEATURES                           |                               |
|--|-------------------------------|
| SmartDiagnosis™                          | Yes                           |
| MATERIALS AND FINISHES                   |                               |
| Contour Door                             | Yes                           |
| Hidden Hinges                            | Yes                           |
| Surface                                  | Smooth                        |
| Fingerprint & Smudge Resistant Exterior  | Yes                           |
| Handles                                  | Pocket Handles                |
| All Available Colors                     | PrintProof™ Stainless Steel   |
| DIMENSIONS/CLEARANCES/WEIGHTS            |                               |
| Depth with Handles                       | 26 5/8"                       |
| Depth without Handles                    | 26 5/8"                       |
| Depth without Door                       | 24"                           |
| Depth (Total with Door Open)             | 48 3/16"                      |
| Height to Top of Case                    | 73 1/4"                       |
| Height to Top of Door Hinge              | 73 1/4"                       |
| Width                                    | 23 1/2"                       |
| Width (Door Open 90° with Handle)        | 23 13/16"                     |
| Width (Door Open 90° without Handle)     | 23 13/16"                     |
| Installation Clearance                   | Top 1", Back 2"               |
| Weight (Unit/Carton)                     | 154 lbs / 172 lbs             |
| Carton Dimensions (WxHxD)                | 25 3/16" x 76 5/16" x 29 5/8" |
| LIMITED WARRANTY                         |                               |
| Parts & Labor                            | 1 Year                        |
| Sealed System (Parts & Labor)            | 5 Years                       |
| Compressor (Parts & Labor)               | 5 Years                       |
| Inverter Compressor (Parts Only)         | 6-10 Years                    |
| UPC CODES                                |                               |
| LRBCC1204S (PrintProof™ Stainless Steel) | 048231807364                  |

## **LG REFRIGERATION**

# LRBCC1204S

**Bottom Freezer Refrigerator** 

## **QUICK INSTALL & CLEARANCES**

For full installation directions/clearances please refer to the corresponding User Manual and Installation Guide.

| 24"                           |
|-------------------------------|
| 26 5/8"                       |
| 48 3/16"                      |
| 23 1/2"                       |
| 23 13/16"                     |
| FPO                           |
| FPO                           |
| FPO                           |
| 73 1/4"                       |
| 73 1/4"                       |
| 2"                            |
| Top 1", Back 2"               |
| 25 3/16" x 76 5/16" x 29 5/8" |
|                               |
| 486                           |
| Yes                           |
|                               |

#### CHOOSING THE PROPER LOCATION

#### WATER

Select a place where a water supply can be easily connected for the automatic

#### NOT

The water pressure must be 20 – 120 psi or 138 – 827 kPa or 1.4 – 8.4 kgf/cm². If the
refrigerator is installed in an area with low water pressure (below 20 psi), you can install a
booster pump to compensate for the low pressure.

### **ELECTRICITY**

The refrigerator should always be plugged into its own individual properly grounded electrical outlet rated for 115 Volts, 60 Hz, AC only, and fused at 15 or 20 amperes. This provides the best performance and also prevents overloading house wiring circuits which could cause a fire hazard from overheated wires. It is recommended that a separate circuit serving only this appliance be provided.

#### WARNING

· To reduce the risk of electric shock, do not install the refrigerator in a wet or damp area.

### **FLOORING**

To avoid noise and vibration, the unit must be leveled and installed on a solidly constructed floor. If required, adjust the leveling legs to compensate for the unevenness of the floor. The front should be slightly higher than the rear to aid in door closing. Leveling legs can be turned easily by tipping the cabinet slightly. Turn the leveling legs to the left to raise the unit or to the right to lower it.

#### NOTE

 Installing on carpeting, soft tile surfaces, a platform or weakly supported structure is not recommended.

### AMBIENT TEMPERATURE

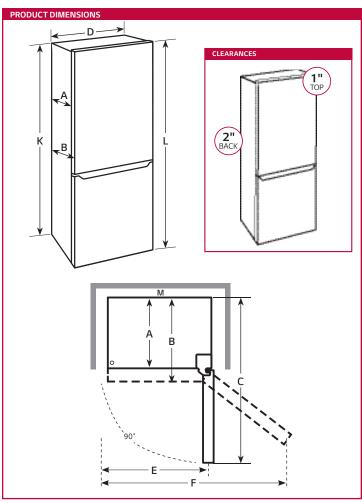
Install this appliance in an area where the temperature is between  $55^{\circ}F$  ( $13^{\circ}C$ ) and  $110^{\circ}F$  ( $43^{\circ}C$ ). If the temperature around the appliance is too low or high, cooling ability may be adversely affected.









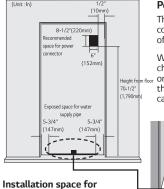


#### CONNECTING POWER AND SECURING SPACE FOR WATER SUPPLY PIPE

 $oldsymbol{\Lambda}$  Make sure the location of the water supply pipe is within the marked range.

Before connecting the power, always make sure to ground the product. (If the product is not grounded, the user may be able to feel the electricity due to the minute leakage current when touching the refrigerator door handle or side corner even when there is no issue with the product.)

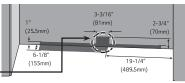
♠ Do not ground the product to gas pipe, plastic water pipe or telephone wire etc. It can cause electric shock and explosion.



## Power connection

The location of the 115V 60Hz power connector must be located on the rear side of the product as shown in the picture.

When installing the product, make sure to check whether the cord is hung on the hook on the rear side so that it is not pressed on the refrigerator. Damaged power cord can cause a fire.



Installation space for water supply pipe

Place the water hose for ice maker and water dispenser as shown in the picture, and prepare hose to come up from the floor (Copper pipe with diameter of 5/16"(8mm) is recommended for the water hose.) If the water pipe and water hose is located far from the product, bury the water hose on the floor and provide appropriate treatment.