

# SEDONA BY LYNX™ SERIES

# **36'' SEDONA BUILT-IN GRILL** WITH 1 PROSEAR INFRARED BURNER AND 2 STAINLESS STEEL BURNERS (L601PS)







### **L601PS PRODUCT OVERVIEW**

- Precise power—one ProSear™ Infrared Burner and two Stainless Steel Burners combining to provide up to 69,000 BTU
- Consistent assurance—direct spark ignition with battery backup
- Perfect clarity—dual halogen grill surface lights
- Quick visibility—temperature gauge
- Easy opening—Lynx Hood Assist
- Steadfast durability—heavy-duty welded construction eliminates gaps where grease can collect
- Ample capacity—891 square inches of cooking surface (618 primary, 273 secondary)
- Beautiful illumination—blue-lit control knobs
- Smooth opening—fluid rotation handle
- Premier platform—stainless steel grilling grates
- Brushed stainless steel finish on canopy, bullnose, and drip tray



## **L601PS PRODUCT FEATURES**

The Sedona by Lynx<sup>™</sup> Series is always evolving to be the best at something new. That philosophy is reflected in its features. We've refined these features to give you a grilling experience that's both simple and stunning.



PROSEAR™ INFRARED BURNER



**EXPANSIVE GRILLING SURFACE** 




**STAINLESS STEEL BURNERS** 



SPARK IGNITION SYSTEM



**CERAMIC RADIANT BRIQUETTES** 



LYNX HOOD ASSIST



INTEGRATED ILLUMINATION



**L601 ISLAND PREPARATION** 

PRODUCT SPECIFICATIONS & INSTALLATION CUT-OUT DIMENSIONS: WIDTH: 35" / HEIGHT: 10" / DEPTH: 21.25" SHIPPING DIMENSIONS: WIDTH 33.5" / HEIGHT 41" / DEPTH 30" GAS REQUIREMENTS: SHIPS IN LIQUID PROPANE OR NATURAL GAS



PRODUCT TECHNICAL SPECIFICATIONS

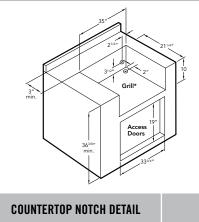
**ELECTRICAL REQUIREMENTS: INSTALLATION REQUIRES AN OUTDOOR** 120V/15GFI ELECTRICAL OUTLET ADJACENT TO PRODUCT

SHIPPING WEIGHT: 180 POUNDS

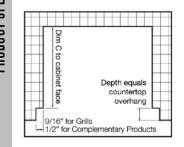
FROM FACTORY



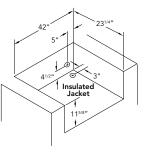
**COOKING CONFIGURATION: BUILT-IN GRILL WITH 1 PROSEAR INFRARED BURNER AND 1 STAINLESS STEEL BURNER** 



\* 2" round hole must be located at rear of grill cutout. 120V GFI outlet must be located within 6' of the 2" hole.



#### **INSULATING JACKET**



Note: Insulating jacket required for all grills installed into a combustible enclosure. For natural gas grills, ommends using ¾" gas lines. Side burners may be rotated 90 degrees. See installation manuals for details.

**IDLYNX** FOR EVEN MORE ON THIS PRODUCT AND OTHER COMPLIMENTARY LYNX PRODUCTS, VIST LYNXGRILLS.COM