HPIN54WS 54-INCH BOX ISLAND HOOD PROFESSIONAL® SERIES







FEATURES & BENEFITS

- Meticulously sculpted, floating stainless steel Professional® Series island hoods make a dramatic statement in your kitchen
- ★ Equipped with the Thermador Connected Experience by Home Connect[®]
 - Powerfully $\ensuremath{\mathsf{Quiet}}^{\ensuremath{\mathbb{R}}}$ system accepts integral, inline, and remote blowers
 - Beautiful illumination with multi-level, vivid LED lights
 - Features automatic mode, delay shut-off, and check filter light

ACCESSORIES (OPTIONAL)

25 ft. Blower Connector Cable - EXTNCB25W

For use with the following inline and remote blowers: VTR1FZ, VTR2FZ, VTI1FZ, VTI2FZ

Roofplates

RFPLT600P - For use with remote blower VTR1FZ

RFPLT1000P - For use with remote blower VTR2FZ

GENERAL PROPERTIES

Features

Multi-Level LED Lights with Fading Transitions, Automatic Mode, Check Filter Reminder Light, Delay Shut-Off

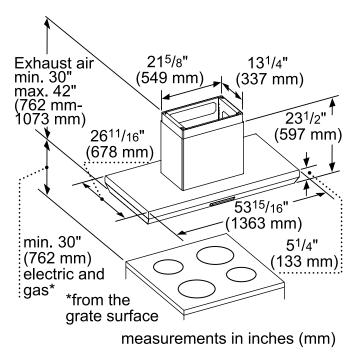
Operating Made	Ducted	
Operating Mode Maximum CFM		
	Blower Sold Separately	
Number of Speed Settings	4-Stage	
Number of Lights	4	
Bulb Type	LED	
Light Lumens	100 – 150	
Light Color	3500 – 4000 K	
Total Power of the Lamps	4.8 W	
Damper Included	Yes	
Grease Filter Material	Stainless Steel	
Grease Filter Type	Commercial Style Baffle Filter	
Home Connect [®] (Wi-Fi Enabled)	Yes	
TECHNICAL DETAILS		
Watts	See Chart on Page 3	
Current	See Chart on Page 3	
Volts	120 V	
Frequency	60 Hz	
Plug Туре	Fixed Connection	
DIMENSIONS & WEIGHT		
Overall Appliance Dimensions (Width of Canopy Included) (HxWxD)	5 1/4" x 53 15/16" x 26 11/16"	
Height of the Chimney	24 3/4 " – 36 3/4 "	
Minimum Ceiling Height Required	8'	
Minimum Distance Above Gas / Electric Cooking Surface	30" / 30" min. 40" / 40" max.	
Cooking Surface	40" / 40" max.	
Cooking Surface Diameter of Air Duct Top	40" / 40" max. 10"	
Cooking Surface Diameter of Air Duct Top Net Weight	40" / 40" max. 10"	
Cooking Surface Diameter of Air Duct Top Net Weight ACCESSORIES (REQUIRED)	40" / 40" max. 10"	
Cooking Surface Diameter of Air Duct Top Net Weight ACCESSORIES (REQUIRED) Blower (Sold Separately)	40" / 40" max. 10"	
Cooking Surface Diameter of Air Duct Top Net Weight ACCESSORIES (REQUIRED) Blower (Sold Separately) BLOWER OPTIONS	40" / 40" max. 10" 143 lbs	
Cooking Surface Diameter of Air Duct Top Net Weight ACCESSORIES (REQUIRED) Blower (Sold Separately) BLOWER OPTIONS Remote Blowers	40" / 40" max. 10" 143 lbs VTR1FZ	
Cooking Surface Diameter of Air Duct Top Net Weight ACCESSORIES (REQUIRED) Blower (Sold Separately) BLOWER OPTIONS Remote Blowers (Mounted to Roof or External Wall)	40" / 40" max. 10" 143 lbs VTR1FZ VTR2FZ	
Cooking Surface Diameter of Air Duct Top Net Weight ACCESSORIES (REQUIRED) Blower (Sold Separately) BLOWER OPTIONS Remote Blowers (Mounted to Roof or External Wall) Inline Blowers	40" / 40" max. 10" 143 lbs VTR1FZ VTR2FZ VTI1FZ	
Cooking Surface Diameter of Air Duct Top Net Weight ACCESSORIES (REQUIRED) Blower (Sold Separately) BLOWER OPTIONS Remote Blowers (Mounted to Roof or External Wall) Inline Blowers (Mounted Between Kitchen and External Wall)	40" / 40" max. 10" 143 lbs VTR1FZ VTR2FZ VTI1FZ	

HPIN54WS 54-INCH BOX ISLAND HOOD

PROFESSIONAL® SERIES



HOOD DIMENSIONS



HPIN54WS 54-INCH BOX ISLAND HOOD PROFESSIONAL® SERIES

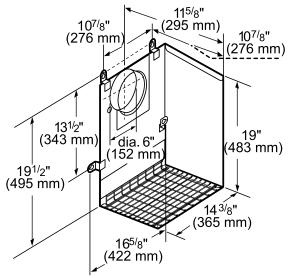


ELECTRIC LOAD (120V, 60HZ)

		Remote Blower		Inline Blower	
		VTR1FZ	VTR2FZ	VTI1FZ	VTI2FZ
HPIN54WS	Amps	6.5	11.1	6.5	11.1
	Watts	780	1,332	780	1,332

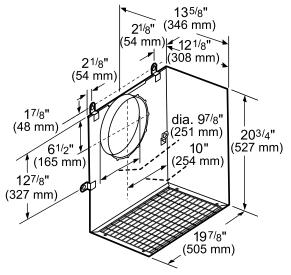
REMOTE BLOWERS (MOUNTED TO ROOF OR EXTERNAL WALL)

VTR1FZ



measurements in inches and mm

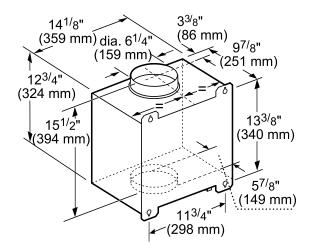
VTR2FZ



measurements in inches and mm

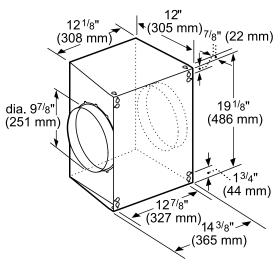
INLINE BLOWERS (MOUNTED BETWEEN KITCHEN AND EXTERNAL WALL)

VTI1FZ



measurements in inches and mm

VTI2FZ



measurements in inches and mm

HPIN54WS 54-INCH BOX ISLAND HOOD

PROFESSIONAL® SERIES



REMOTE BLOWER ACCESSORIES



311/2"

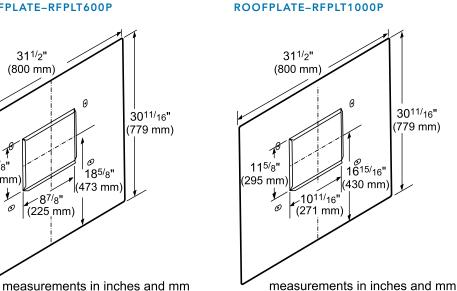
(800 mm)

81/8"

(206 mm)

ţ

0



EXTNCB25W

For use with the following inline and remote blowers: VTR1FZ, VTR2FZ, VTI1FZ, VTI2FZ

These warranties give you specific legal rights and you may have other rights that vary from state to state. Limited warranty from date of delivery. For complete warranty details, refer to your Use & Care manual, or ask your dealer.

Specifications are for planning purposes only. Refer to installation instructions and consult your countertop supplier prior to making counter opening. Consult with a heating and ventilation engineer for your specific ventilation requirements. For the most detailed information, refer to installation instructions accompanying product or write to Thermador indicating the model number. Specifications are correct at time of printing. Thermador reserves the right to change product specifications or design without notice. Some models are certified for use in Canada. Thermador is not responsible for products that are transported from the U.S. for use in Canada

1 800 735 4328 | USA THERMADOR.COM | CANADA THERMADOR.CA | @2024 BSH HOME APPLIANCES CORPORATION. ALL RIGHTS RESERVED.