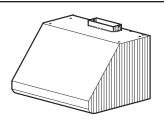


SPECIFICATION SHEET

E60 SERIES **PRO-STYLE RANGE HOOD**



For domestic cooking only.

Styling is fresh and modern, yet designed to easily complement popular pro-style, high performance cooking products.

A complete installation requires several optional components. Refer to page 2 when planning your installation.

FEATURES

HOOD:

- Widths 30" to 48" in 6" increments Stainless steel, 22 gauge, type 430, no. 4 brush Stainless steel baffle filters with handles easily accessible, dishwasher safe
- 2-level cooktop lighting (30" & 36" wide hoods = 2 lamps, 42" & 48" wide hoods = 3 lamps. Uses 50W, GU10 halogen lamps. Bulbs not included.)
- Solid-State, infinite speed blower control with speed memory
- Exclusive, Broan Heat Sentry™ turns blower ON to HIGH speed when excess heat is detected
- 3¼" x 10" ducting single blower (600 cfm) 4½" x 18½" ducting dual blower (1200 cfm)
- Compatible with Broan Automatic Make-up Air Dampers MD6T (6" duct), MD8T (8" duct)
- For indoor use only.

NON-DUCTED RECIRCULATING KIT:

- ANKE60 Series (Optional)

 Stainless steel, 22 gauge, type 430, no. 4 brush
- Available for hood widths up to 48"
- Charcoal filters included
- Replacement charcoal filters:
 - Service Part no. SV08343 round filter retail pack

BACKSPLASH:

- RMP Series (Optional)

 Widths 30" to 48" in 6" increments
- Stainless steel, 22 gauge, type 430, no. 4 brush protects back wall and wipes clean easily
- Two, removable, dual-position condiment storage shelves

SOFFIT CHIMNEY:

AEE Series (Optional)

- Widths 30" to 48" in 6" increments
- Stainless steel, 22 gauge, type 430, no. 4 brush
- Recommended for use when installation location has no soffit

SPECIFICATION:

Single Blower

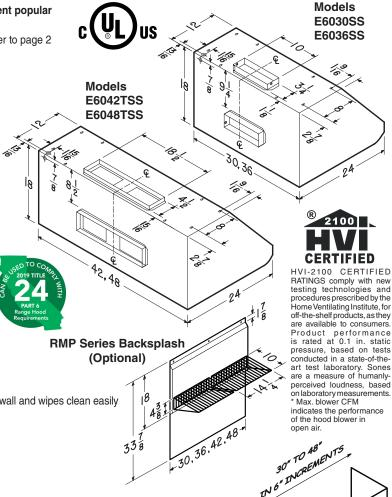
- Max. blower CFM*: 650
- 120 VAC, 60 Hz, 5.5 Amps
- 600 cfm, sound level no greater than 13.5 sones (high speed, vert. & horiz. discharge)
- See last page for HVI performance data

Dual Blower

- Max. blower CFM*: 1290
- 120 VAC, 60 Hz, 9.0 Amps
- 1200 cfm, sound level no greater than 14.5 sones (high speed, vert. & horiz. discharge)
- See last page for HVI performance data

Broan-NuTone LLC, 926 West State Street, Hartford, Wisconsin, USA 53027 Broan-NuTone.com 800-558-1711

| REFERENCE | QTY. | REMARKS | Project | | |
|-----------|------|---------|--------------|------|--|
| | | | Location | | |
| | | | Architect | | |
| | | | Engineer | | |
| | | | Contractor | | |
| | | | Submitted By | Date | |



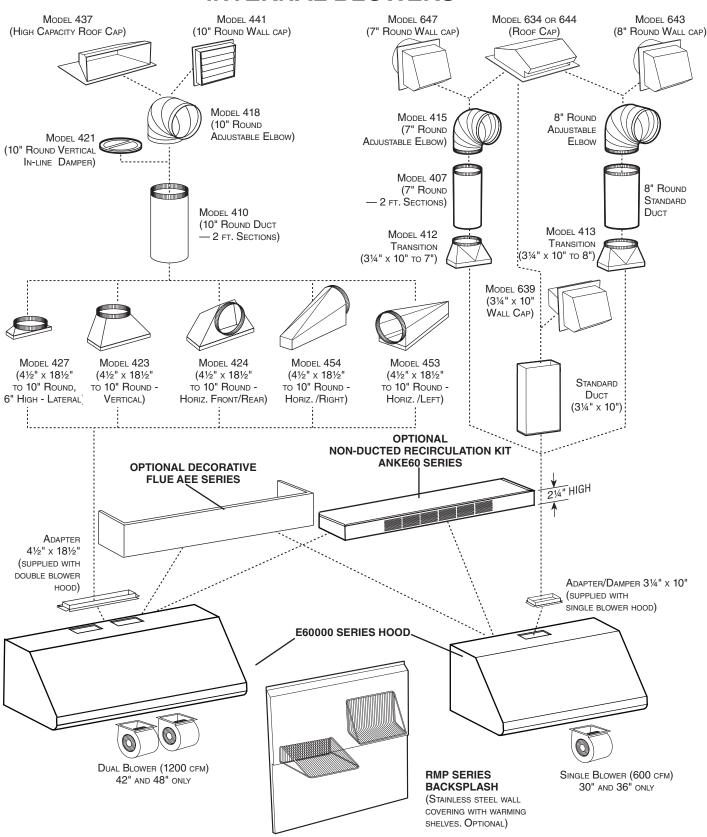
AEE Series

Soffit Chimney

(Optional)

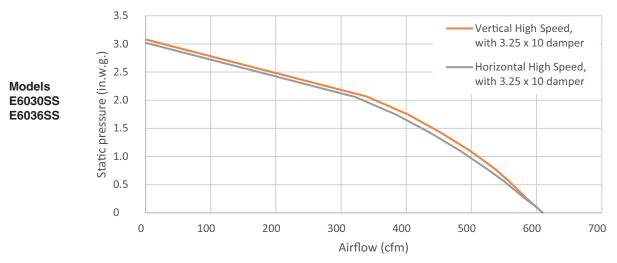
12

E60 SERIES RANGE HOOD SYSTEM INTERNAL BLOWERS

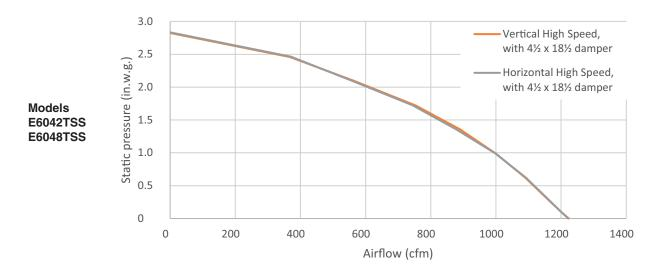




E60 SERIES PERFORMANCES



| HVI PERFORMANCE | | | | | | | | |
|--------------------------|-----------------|----------|--------|------|--------|-----------------------|----------------------|--|
| | Size | Damper | Sones | | CFM | | | |
| Duct Orientation | | | Normal | High | Normal | High 0.25 in. w.g. | High 0.1 in. w.g. | |
| Vertical - Rectangular | 3¼ in. x 10 in. | Included | 2.0 | 12.5 | 150 | 580 | 600 | |
| Horizontal - Rectangular | 3¼ in. x 10 in. | Included | 2.0 | 13.0 | 150 | 580 | 600 | |



| HVI PERFORMANCE | | | | | | | | |
|--------------------------|------------------|--------------|--------|------|--------|-----------------------|----------------------|--|
| | Size | Damper | Sones | | CFM | | | |
| Duct Orientation | | | Normal | High | Normal | High 0.25 in. w.g. | High 0.1 in. w.g. | |
| Vertical - Rectangular | 4½ in. x 18½ in. | Not included | 3.0 | 14.5 | 400 | 1160 | 1200 | |
| Horizontal - Rectangular | 4½ in. x 18½ in. | Not included | 2.5 | 14.0 | 400 | 1160 | 1200 | |

