SUB*ZERO

BW-30/O



FEATURES

Accepts custom panels for an integrated look within cabinetry or stainless-steel accessory panels and handles to match other Sub-Zero, Wolf, and Cove products*

Offers any-occasion 146-bottle capacity

Store reds and whites in separate temperature zones that keep wines at proper serving temperatures, within one degree of setpoint

Maintains constant, moderate humidity with dual evaporators so corks do not dry out

Shields wine from aging with UV-resistant glass door

Select the wine you want without agitating others with textured roller-glide shelves that do not vibrate

Locks in cold air to ensure freshness with magnetic door seals

Locate your favorite bottles easily with LED lighting

Organize your collection with our inventory tile system

Connects to your home security system

ACCESSORIES

90° Door Stop

Classic Series Dessert Wine Rack

Custom Side Panel Mounting Kit

Legacy 45 3/16" Pro Handle

Legacy Bulk Storage Drawer

Legacy Dual Installation Kit

Legacy Dual Installation Kit with 60" Grille Frame

Legacy Dual Installation Kit with 66" Grille Frame

Legacy Grille Frame - 84"

Legacy Lock Kit

Legacy Pro Louvered Flush Inset Grille - 84"

Legacy Stainless Steel Flush Inset Door Panel with Pro Handle

Legacy Stainless Steel Flush Inset Door Panel with Tubular Handle

Legacy Stainless Steel Flush Inset Grille Panel

Legacy Stainless Steel Kickplate - Left Hinge

Legacy Stainless Steel Kickplate - Right Hinge

Legacy Stainless Steel Side Panel

Legacy Tubular Handle

White Side Panel

Wine Inventory Tiles

Wine Inventory Tiles - Writable

Dual Installation Kit with Dual Wide Grille

Stainless Steel Pro Handles



HANDLE ACCESSORIES

PRO

TUBULAR

Stainless Steel Tubular Handles
Dual Flush Inset Installation Accessories
Flush Inset Installation Accessories
Framed Installation Accessories
Classic Overlay or Flush Inset Grille Frames
Classic Louvered Grilles
Accessories are available through an authorized dealer. For local dealer information, visit subzero-wolf.com/locator .

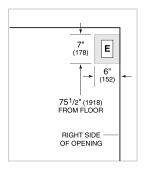
Specifications are subject to change without notice. This information was generated on October 23, 2024. Verify specifications prior to finalizing your cabinetry/enclosures.



PRODUCT SPECIFICATIONS

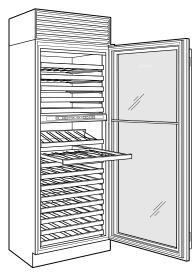
Model	BW-30/O
Dimensions	30"W x 84"H x 24"D
Electrical Supply	115 VAC, 60 Hz
Electrical Service	15 amp dedicated circuit
Wine Storage Capacity	146 Bottles

ELECTRICAL



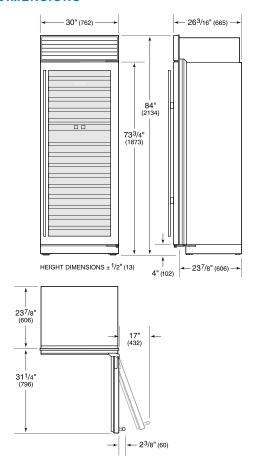
NOTE: Dimensions in parenthesis are in millimeters unless otherwise specified

INTERIOR VIEW

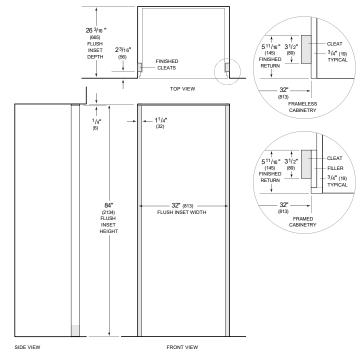


This illustration is intended for interior reference only and may not represent the exterior of the model being specified.

DIMENSIONS



FLUSH INSET INSTALLATION



NOTE: 31/2" (89) finished returns and shaded areas will be visible and should be finished to match cabinetry Shaded line represents profile of unit **b**it/8/1" (19) panel.