



seit 1883

BIR34452SS / BIR34452CSS

30 INCH INDUCTION SLIDE-IN RANGE



Industry Leading Oven Capacity 5.7 cu.ft.

Blomberg features the largest oven capacity available in a 30-inch range, with 5.7 cu. ft. of cooking space to accommodate everything from holiday roasts to full-size commercial baking sheets.



Extra-Large Cooking Zone

Blomberg ranges offer more than a beautiful appearance and the benefit of effortless cleanup. They feature the versatile advantage of allowing you to create an extra-large, 12" cooking zone for fast, efficient cooking in oversize pots and pans of any shape.



Cool Touch Oven Door

Blomberg ranges feature cool-touch glass on the oven door to prevent accidental burns and safely protect those small, curious fingers tempted to point out the cookie they want first!



Product Weight - lbs

Product Weight - kg

GENERAL	
Type	Slide-in 30"
Size	
Finish	Stainless Steel Knob Control
Control Type	
Cooktop Control Type Burner Color	Knob Control Black
Knob Color	Stainless Steel
	Electric
Fuel Type Electric FUNCTIONS	
Cooking Functions	5
Bake	Yes
Convection Bake	Yes
Broil	Yes
Convection Roast	Yes
Self Clean	Yes
Sabbath Mode	Yes
FEATURES	
Convection Type	True European Convection
Oven Enamel Color	Black
Interior Illumination	2 x Halogen Lights
Oven Rack Positions	6
Preheat Indicator Light and Signal	Yes
Adjustable Feet	Yes
Drawer type	Storage Drawer
Oven Glass Window	O Shaped Metal + Glass
	Cool Door - 4 Pane Heat Resistant Glass
Door Cooling System	(Fixed)
COOKTOP	
Burner Configuration	4 Induction
Front Left	9" - 2300W / 3700W
Rear Left	6" - 1,400W / 2,200W
Front Right	6" - 1,400W / 2,200W
Rear Right	11" - 2,600W / 3,700W
Residual Heat Indicator	Yes
ACCESSORIES	
Chromed Wire Racks	2
Island Trim	Included
Anti-Tip Bracket	Yes
POWER	
Volts / Frequency	220 - 240 V, 60 Hz
Min. Amps (A)	40 A
·····	4-prong NEMA power supply cord (Canadian
Power Cord	Model_ / BIR34452CSS) & Required,
rower Cold	Purchase Separately
	(USA Model_BIR34452SS)
Plug Type	USA (Canadian Model_BERU30422CSS)
Bottom Heating Element	2,400 W
Upper Heating Element Outer:	1,500 W; Inner: 2,000 W
Bake	2,400 W
Broil	3,500 W
DIMENSIONS	
Required Cutout Dimensions - (H x W x D) Inches	36" x 30" x 25½"
Product Dimensions - (H x W x D) Inches	36" x 29 3/4" x 28 3/4"
Product Dimensions - (H x W x D) cm	91.4 x 75.6 x 75 cm





260.1 lbs

118 kg

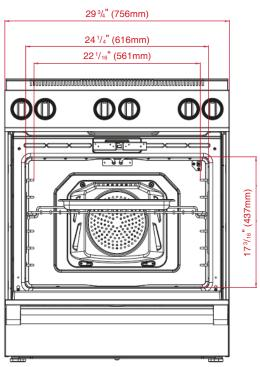




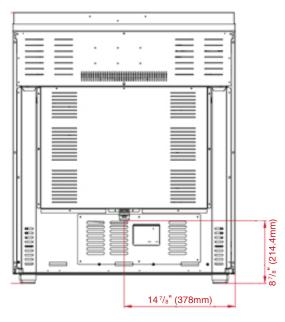
30 INCH INDUCTION SLIDE-IN RANGE

BIR34452SS / BIR34452CSS

Dimensions and Installation

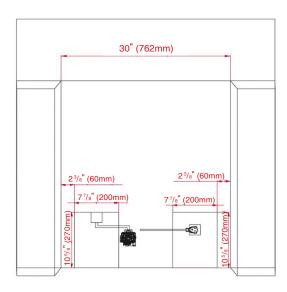


Electrical



28 ¾ " (730mm) 26 % " (634mm) 24 ½ " (634mm) 29 % " (660mm)

Cabinet



NOTE TO THE INSTALLER: All height, width and depth dimensions are shown in inches (as well as metric). Beko US Inc. reserves the absolute and unrestricted right to change product materials and specifications, at any time, without notice. Please visit our website www.blombergappliances.com or call 888-352-2356 to verify the latest specifications with final dimensional data and other details prior to installation and making a cutout. Applicable product limited warranty information may be found in accompanying product materials or you may contact your account manager for further details. Proper installation is the responsibility of the installer. Product failure due to improper installation is not covered under the Limited Warranty.

