36" Counter-Depth 3-Door Refrigerator (BOSCH





500 Series - Black Stainless Steel B36CD52SNB



B36CD52SNB Black Stainless Steel

Also available in: Stainless Steel B36CD52SNS

36" 500 Series French **Door Bottom Freezer** Refrigerator, Counter Depth, External Ice/Water Dispenser, Stainless Steel, **Bar Handles**

Features & Benefits

Never run out of ice - the QuickIce Pro® System produces 12 lbs. of ice per day.1

Say goodbye to smudges and fingerprints with new anti-fingerprint stainless

Convenient external control panel displays fridge and freezer temperature settings

With Home Connect®, remotely control and monitor your appliance to efficiently manage your day.

UltraClarityPro® water filter reduces >99.9% of sediment that may be found in your water and ice, including harsh elements like chlorine and chloramine.

Dimensions and Weight	
Overall width (inches)	35 5/8"
Overall height (inches)	70"*
Overall depth with doors and handles (inches)	31 1/8"
Overall depth without doors and handles (inches)	24"
Required cutout size (HxWxD) (inches)	70" x 36" x 25"
Net Weight /Gross Weight (approx.) (lbs.)	305 / 331
Style	
Color	Stainless Steel
Door handle type	Bar handle
Interior finish	White and stainless steel back wall
Counter depth	Yes
Performance	
VitaFresh® Plus	Yes
SuperFreeze®	Yes
Evaporators / Compressors	1 / 1
QuickIce Pro®	Yes
Automatic defrosting	Yes
External water dispenser	Yes (ice and water)
One touch bottle fill	Yes
Capacity and Storage	
Total capacity (cu. ft.)	21.6
Refrigerator capacity (cu. ft.)	15.2
Freezer capacity (cu. ft.)	6.4
Full-extension freezer storage drawer	1
2-tiered freezer drawer	Yes
Full width chiller drawer	1
Humidity control drawers	2
Storage shelves	4 Adjustable, 1 Fixed
Small door bins	5
Large gallon door bins	2

0	Home Connect
	1101110 001111000





0 15 (
General Features	
Anti-fingerprint stainless steel	Yes
External control panel	Yes
Water filter replacement indicator	Yes
Water filter	UltraClarityPro®
Ice maker	Yes
Ice production (24 hrs.), ice cubes (Ibs.)	12
Ice storage capacity (Ibs.)	2.8
LED interior and drawer lighting	Yes
Independent cooling systems	1
Cooling system	MultiAirFlow™
AirFresh® filter	Yes
Maximum sound level	40 dBA
Wi-Fi-enabled for control with Home Connect® app	Yes
Energy Efficiency	
Energy consumption (kWh/yr)	656
ENERGY STAR® Certified	Yes
Technical Specs	
Required power supply	110-127 V, 60 Hz, 15 amps
Plug type	120V-3 Prong
Power cord length (in.)	91"
Operating Temperature	
Refrigerator: 33°F (1°C) t	to 43°F (6°C)
Freezer Drawer: -7°F (-22	°C) to 6°F (-14°C)
SuperCool: 30°F (-1°C) fo	or approx. 8 Hrs.
SuperFreeze®: -15°F (-26°	C) for approx. 8 Hr
Warranty	
Limited warranty, parts & labor	1 Year
Optional Accessories	
Replacement UltraClarity BORPLFTR55	Pro® water filter:
$FreshProtect^{\scriptscriptstyle{TM}} \; Ethylene \; Filter \; Kit: \; FPETHKT50$	
Water filter bypass (part	no.): 10013297

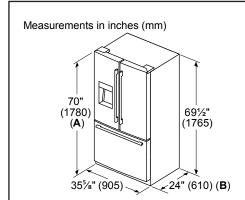
36" Counter-Depth 3-Door Refrigerator (BOSCH



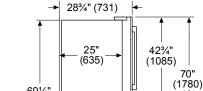


500 Series - Black Stainless Steel B36CD52SNB

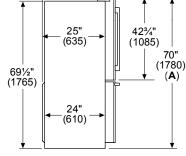
Installation Details



- A: Add 5/8" (17) with front leveling feet fully extended
- B: Add 1" (25) for fixed spacers on back

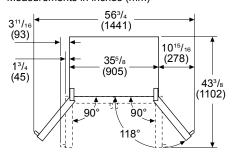


Measurements in inches (mm)



A: Add 5/8" (17) with front leveling feet fully extended

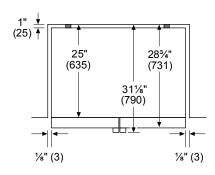
Measurements in inches (mm)

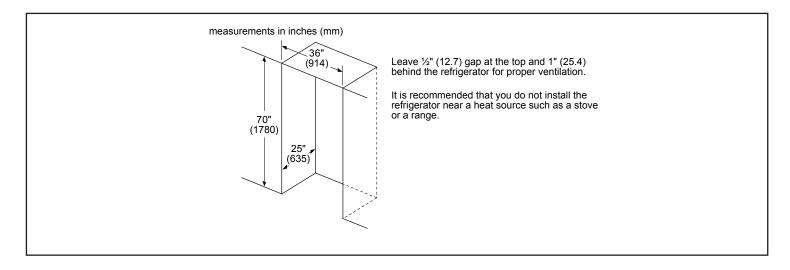


Drawers can be pulled out with door open to

Drawers can be taken out with door completely opened

Measurements in inches (mm)





Accessories: To purchase Bosch accessories, cleaners & parts please visit www.bosch-home.com/us/store or call 1-800-944-2904 (Mon to Fri 5 am to 6 pm PST). Sat 6 am to 3 pm PST). Notes: All height, width and depth dimensions are shown in inches. BSH reserves the absolute and unrestricted right to change product materials and specifications, at any time, without notice. Consult the product's installation instructions for final dimensional data and other details prior to making cutout.

Warranties: Please see Use & Care manual or Bosch website for statement of limited warranty.